

88-91 Prelude K-Series Swap Clutch Line




<u>Installation Instructions</u>

Remove the factory hard line, clutch damper, etc. from the original clutch hydraulic system. You will be left with just the master cylinder and K-series slave cylinder.


Set up the new banjo fitting with the bolt and 2 crush washers on either side, like this:



Install the banjo onto the master cylinder:




Install the other fitting into the slave cylinder:



Install the 3AN soft line onto the new fittings:







Finally, bleed the clutch like you would normally.